ISSN: 2456-8449. http://ijie.gjpublications.com



Research Article

Moringa (Moringa stenopetala) seed Extract for Removal of some Anionic dyes (Direct and Reactive dyes) in Textile Wastewater

Gemeda Gebino

Textile Chemistry Research and Innovation Centre, Ethiopian Institute of Textile and Fashion Technology, Bahir Dar University, Bahir Dar, Ethiopia.

*Corresponding author's e-mail: gemedalvgebino@gmail.com

Abstract

With textile wastewater being one of the most sources of pollution containing higher value of colour, BOD, COD and several pollutants, brings serious problem to the ecological environment. This study is particularly focused on evaluating the efficacy of removal of dyes such as reactive dyes, direct dyes, mixture of dye wastes and mixture of industrial and dye wastewaters by the natural absorbent Moringa. The seeds of the Moringa tree contain a coagulant protein that can be used in the treatment of industrial wastewater. The extracts of seeds (coagulant) obtained by two methods viz. simple extraction with distilled water and with saline water have been used for the study. The effect of some operating parameters on coagulation namely pH, coagulant dosage, mixing time, colour removal and turbidity was studied. It was observed that the colour removals in direct red and reactive red dyes are 94.45 and 98.4% respectively with simple extract of seeds done with distilled water and it was in the order of 96.6 and 97.3% respectively with saline extracts of the seed. These values of colour removal of dyes are optimized at 70ml/L of coagulant and pH 10. The mixture of industrial wastewater and dye wastes, colour removal and turbidity removal was 85.8% with simple extract and 53% with saline extract respectively at optimized point. Moringa stenopetala seed has demonstrated to have high removal ability for anionic dyes.

Keywords: *Moringa stenopetala*; Natural coagulant; Colour removal; Wastewater; Treatment; Coagulation; Flocculation.

Introduction

In textile waste water. dves are considered the most important pollutants. High volume of waste water that is produced by the textile industry causes water pollution. Generally, dyes in waste water from textile and dyestuff industries are difficult to remove. This is because dyes are usually synthetic and have complex aromatic structures which make them more stable consequently they are difficult to biodegrade [1]. The removal of dyes from textile waste water is one of the most environmental challenges [2]. For many years, researchers have been working on ways of removing dyes from wastewater and different procedures have been developed; for example, physical and chemical degradation and adsorption onto materials such activated carbon and, in addition to a large number of other techniques such as Fenton's oxidation,

electrochemical degradation, ozonisation, etc [3]. The most commonly used in the textile industry are chemical methods that use oxidizing agents such as. peroxide of hydrogen, purification ozone and physicochemical process of coagulationflocculation, in which chemical compounds are used, the most employed are iron and aluminum salts [4]. This physicochemical process is widely used both in developed countries as in developing, for it easy operation and low cost. Nevertheless, when applied in textile wastewater, it generates large volumes of sewage sludge and the ineffective decoloration of some soluble dyes.

Moringa tree belongs to the family *Moringaceae* which is shrubs trees cultivated across the whole of the tropical belt including Ethiopia, used for a variety of purposes such as food, medicinal, and others

[5]. The seeds of the Moringa tree contain a coagulant protein that can be used in the treatment of industrial wastewater. For drinking water clarification, Moringa seeds is also used as coagulant/flocculent agent due to its high content of a water-soluble cationic protein which able to reduce turbidity. Oil extracted from Moringa can be used for water treatment, for drinking water clarification and it is also used for textile wastewater treatment [6]. The use of natural followed coagulant is in developing countries. substitution external as of chemical coagulants such as aluminum sulfate and ferric chloride. The water -soluble extract of the dry seeds of Moringa is one of the natural coagulants. Moringa is used for water treatment in two different methods, one as a primary source of activated carbon and the second method through seed and produce a product working extraction, as a coagulant/flocculant agent [2].

At low temperature working conditions, the performance of these customary chemical coagulants is dubious and on-going developments have resulted in the introduction of polymerized aluminium coagulants. Owing to its higher superiority lower consumption of alkalinity, Polyaluminium chloride (PACl) has garnered a growing market. Flocculants such as the more common polyacrylamide, which are organic synthetic polymer available in the market, offers a wider selection of chemical coagulants to cater for the requirements of the individual treatment plants [7]. Currently, there is an increased interest in the decolorization and decontamination industrial of wastewater. Different treatment technologies have been studied in order to solve the problems caused by the toxic substances contained in industrial textile wastewater, electrocoagulation, adsorption, such photocatalytic process, ozonation, membrane bioreactor and anaerobic/aerobic biological treatment [8]. However, these methods are neither economically nor technologically suitable for large scale use and normally require the combination of two or three methods to achieve an appropriate level of colour removal [9-11]. The various coagulants attempted for colour removal and their

efficiencies are listed in Table 1. To the drawbacks of inorganic overcome coagulants synthetic polymers and growing environmental associated with concerns worldwide, there is a need to consider other potential alternatives for textile wastewater treatment in order to minimize environmental damage improve wellbeing the of human populations. Therefore, researchers have interest shown considerable the development of natural polymers as coagulants in the recent past [7,12-14].

Plant materials as coagulants offer advantages several over conventional coagulants such as aluminium sulphate as stated below [8]. Activity is maintained over a wide range of influent pH values - no pH correction required; Natural alkalinity of the raw water is unchanged following coagulationno addition of alkalinity required; Sludge production is greatly reduced and is essentially organic in nature with no aluminium residuals – sludge volumes are reduced by a factor of up to 5; Minimal coagulant dosage requirement; Efficiency at low temperature and Chemical coagulants are generally more expensive, toxic and with low biodegradability.

Many researchers carried out studies using Moringa seed for water wastewater treatment on the seed itself and as cake powder. As the studies reported, the Moringa seeds have content of protein (26.50-32.00%), fiber (5.80-9.29%), ash (5.60-7.50%), fat (42-45%) and moisture contents (8.7-9.1%) [15]. It is also stated that Moringa seeds as one of the most effective natural coagulants, applied to transform water constituents into forms that can be physically. separated out Significant quantities of high molecular weight watersoluble proteins present in the seed of Moringa carry a positive charge [16]. When the crushed seeds added to raw water, the protein produces positive charges acting like magnets and attracting the predominantly negatively charged particles (such as clay, silt, bacteria, and other pollutants). Under proper agitation, these bound particulates then grow in size to form the flocs, which may be removed by filtration or left to settle by gravity [17-19]. In developing countries, Moringa seed is considered favorably in terms to reduce the costs of wastewater treatment in comparison with chemical coagulants [17,20-22].

In addition, the sludge produced by Moringa seed as a coagulant is stated to be innocuous and 4-6 times less in volume than the chemical coagulants produced. In the present attempt, a study has been carried out systematically to assess the efficacy of colour removal in textile waste water containing some anionic dyes such as direct and reactive dyes which are most widely used for coloration of cotton, using *Moringa stenopetala* seed extracts as coagulant.

Materials and Methods

Materials

Domestic mill for grinding the seeds in to powder, nylon sieve filter, Whatman filter paper 4, digital pH meter, UV spectrophotometer (Perkin Elmer, Model Lambda 2500), and Moringa seed were used during the experiment work. The HI93703 Turbidity meter was used to measure turbidity as per ISO 7027 Method. The dyes used in this study were Direct Blue/ Red, Reactive Red/ Blue and a mixture of both dyes; such as C.I Direct Red 81 (λ_{max} 497 nm), C.I Direct Blue 86 (λmax 346 nm), C.I Reactive Blue 19 (λ_{max} 315 nm) and C.I Reactive Red 195 (λ_{max} 532 nm)). Finally, all dyes are mixed together simultaneously with themselves (λ_{max} 362 nm) and with industrial wastewaters obtained from Bahir Dar Textile Share Company, Bahir Dar, Ethiopia (λ_{max} 333nm). Various chemicals as presented in Table 2 for making the buffer solutions of different pH, Sodium chloride and ethanol for Moringa seed extraction, were used.

Methods

Moringa (M. Stenopetala) seed collection

Moringa seed were collected manually from the dried pods of trees. The seeds were dried in sun light for three dyes. The hull was removed from the seed surface and wings from the kernels after drying. The kernels were ground in to medium fine powder with a domestic mill to achieve solubilization of active ingredients in the seed.

Table 1. Buffer solutions used in the study.

| pН | Chemicals for buffer solution preparation | | | | | | | |
|----|--|--|--|--|--|--|--|--|
| 2 | 50 ml of 0.2M KCl + 13 ml of 0.2M HCl | | | | | | | |
| 4 | 211.75 ml 0.1 M acetic acid + 38.25 ml | | | | | | | |
| | of 0.1 M sodium acetate | | | | | | | |
| 6 | 13.05 ml 0.1 M acetic acid + 236.95 ml | | | | | | | |
| | of 0.1 M sodium acetate | | | | | | | |
| 8 | 100 mL 0.025 M Na ₂ B ₄ O ₇ .10H ₂ O | | | | | | | |
| | (borax) + 41 ml of 0.1M HCl. | | | | | | | |
| 10 | 100 ml 0.05 M NaHCO ₃ + 21.4 ml of 0.1 | | | | | | | |
| | M NaOH. | | | | | | | |
| 12 | 50 mL 0.2 M KCl + 12 ml 0.2 M NaOH. | | | | | | | |

Coagulant extracts

It is possible to use the Moringa seed as coagulant either as seed or extracting the oil from the seed (defatted cake). To enhance effectiveness on wastewater treatment, some studies have recommended the importance of using defatted Moringa seed [23,24]. In line with this recommendation, defatted Moringa seed was prepared for the purpose of this study. Extracts were prepared by two methods such as a simple extract with distilled water and a saline extract with sodium chloride, as explained below.

Simple extract

Production process of simple extract coagulant

Grinding of dry seed without shell \rightarrow aqueous dissolution of seed in distilled water \rightarrow stirring \rightarrow filtration

To prepare 1 L of simple extract coagulant in aqueous solution, 50 g of seed powder was dissolved on 1 L of distilled water by mixing vigorously for 45 min in a magnetic stirrer at room temperature. Then, the mixture was filtered twice: once through commercial filter paper on a funnel and once again through a fine- filtering system (Whatman filter paper). The result was clear, milk- like liquid and was used as coagulant without further purification.

Saline extract

Production process of saline extract coagulant

Grinding of dry seed without shell → Dissolution of seed in a solution of 0.5M NaCl → Stirring → Filtration

To prepare 1L of saline extract coagulant in aqueous solution, 50g of powder were dissolved on 1 L of NaCl 0.5 M solution

by mixing vigorously at pH 7 for 45 min in a magnetic stirrer at room temperature. Then, the mixture was filtered twice: once through commercial filter paper on a funnel and once again through a fine filtering system (Whatman filter paper). The result was clear, milk- like liquid and was used as coagulant without further purification. After, the seeds kernel dried, a domestic mill was used to grind in to fine powder to achieve solubilization of active ingredients in the seed. The extract oil was soaked in 95% ethanol, 100g of the powder in 500 ml of ethanol for 45 min at room temperature while mixed with the help of stirrer from time to time. To obtain the defatted cake, it was required to filter the solution using filter paper. The remaining solids (pressed cakes) in the filter were then dissolved in water followed by stirring and filtration in the same way. Then the cake was allowed to dry in oven at 40°C for 24 h. In that process ethonal got removed from the seed cake powder. Finally, the dried seed powder is stored under room temperature until it is used for coagulation experiments (Figure 1).



Figure 1. Elaboration of coagulant extract

Yield of moringa seed in coagulant preparation

The yield is calculated as given in equation (1).

Yield of moring
$$a = \frac{Mi - Mf}{Mi} * 100$$
 (1)

Where M_i is the original weight of Moringa powder; M_f is the Final weight of Moringa powder after filtration (undissolvedsolids in the solution).

Preparation of synthetic effluent samples

In order to test the coagulants extracts, in a first stage, synthetic samples were prepared in the laboratory using two types of dyes, all are azo type but with a classification of different class; direct and reactive dye; tested individually and as mixtures and with industrial wastewater, and mixture of dyes added to industrial waste water. The dye stock solutions were prepared by dissolving accurately weighed dyes in water to the concentration of 100-300mg/L, then dyeing with 100% cotton fabric sample following the standard procedures was carried out and dye waste water was collected after dyeing. Different concentrations were prepared from collected dye waste (250, 500, 1000ml in beakers) for treating with coagulant.

Effluent analysis

Total solids, dissolved solids, suspended solids, BOD₅, COD were measured following standard procedure (AMHA, 1995 and Standard methods, 1995) and SPSS Statistical Data Analysis Software was used for analyzing the data.

Optimisation of process parameters

In order to optimize the various process parameters, coagulant dosage range of 10-80ml/L, mixing time of 30-45 minutes, pH in the range of 2-12 were used.

Colour measurements

The difference in absorbance before and after treatment measured in UV-VIS spectrophotometer used for was measurements of colour removal. The results are presented as graphs with respect various process parameters. The percentage removal efficiency the parameters was calculated using following formula(2).

Colour Removal efficiency=
$$\frac{(A_0 - A)}{A_0} *100$$
 (2)

Where A_{\circ} is the Absorbance value before treatment and A is the Absorbance value after treatment.

Results and discussion

Yield of extracts

It has been observed that the yield of moringa seed powder dissolved in the solution is 93.4 and 92.5% for simple and saline extracts respectively. There was no significant difference between the extraction methods in terms of yield and it is evident that maximum percentage of Moringa powder is going to be consumed by the water and used wastewater treatment in the studies by dissolution.

Characteristics of raw textile effluent

An initial experiment was carried out to determine the preliminary characteristics of textile effluent for examining the effectiveness of the *M. stenopetala* as a coagulant. The pH of

the effluent was found to be in the range of pH 9 and 11.5 for all dye effluents and industrial wastewater having dyes Table 2. This indicated that the effluent/dye waste from the textile industry has more alkaline in nature. As the measurement shows, the total solids were found at maximum level of 9000 and 8000 ppm for the two direct dyes Red 81 and Blue 86 respectively. It was decreased to 3575 and 3830 ppm after treatment with simple extract and 3500 and 2200 in saline extract as shown in Table 3. In addition, the experiment also confirmed that the particles of TDS are higher than TSS in the textile wastewater samples.

Table 2. Characteristics of raw effluent

| Parameters/ Dye | Reactive Red 195 | Reactive Blue 19 | Direct Red 81 | Direct Blue 86 | X ₁ | X2 |
|-------------------------|---------------------|---------------------|---------------|----------------|----------------|------|
| Turbidity, FTU | 32.5 | 223 | 75 | 67 | 72 | 98 |
| TDS, mg/l | 5320 | 4500 | 5450 | 4670 | 4300 | 5200 |
| TSS, mg/l | 2180 | 2300 | 3550 | 3330 | 1300 | 3650 |
| TS, mg/l | 7500 | 6800 | 9000 | 8000 | 5600 | 8850 |
| COD, mg/l | 1600 | 2350 | 1810 | 1200 | 1700 | 2200 |
| BOD ₅ , mg/l | 1270 | 900 | 1080 | 960 | 1160 | 1180 |
| рН | 11.5 | 10.9 | 9.8 | 9 | 11.3 | 11 |

X₁: Mixed all dye solution; X₂: Industrial wastewater with dye solution

Table 3. Characteristics of simple and saline extracts' treated effluents

| Parameters | Reacti | ve Red | Rea | ctive | Dire | ct Red | Direc | t Blue | | X ₁ | | X2 |
|------------|--------|--------|---------|-------|------|--------|-------|--------|------|----------------|------|------|
| / Dyes | 195 | | Blue 19 | | 81 | | 86 | | | | | |
| | SiE | SaE | SiE | SaE | SiE | SaE | SiE | SaE | SiE | SaE | SiE | SaE |
| Turbidity, | 20.25 | 25.7 | 34.5 | 73 | 52 | 46.4 | 38 | 48.3 | 50 | 40 | 63.7 | 59.5 |
| FTU | | | | | | | | | | | | |
| TDS, mg/l | 2010 | 2150 | 1690 | 1900 | 1875 | 1500 | 1770 | 1250 | 1400 | 1100 | 2060 | 1900 |
| TSS, mg/l | 1060 | 1300 | 900 | 1130 | 1700 | 2000 | 2060 | 950 | 820 | 480 | 1650 | 1700 |
| TS, mg/l | 3070 | 3450 | 2590 | 3230 | 357 | 3500 | 3830 | 2200 | 2220 | 1580 | 3710 | 3600 |
| | | | | | 5 | | | | | | | |
| COD, mg/l | 350 | 380 | 645 | 460 | 750 | 825 | 190 | 205 | 230 | 270 | 810 | 834 |
| BOD5, mg/l | 180 | 175 | 130 | 165 | 95 | 110 | 210 | 185 | 205 | 200 | 200 | 240 |
| pН | 9.5 | 8.9 | 9.5 | 8.7 | 7.5 | 7.2 | 7.9 | 7.7 | 8.8 | 8.8 | 9 | 9 |

SiE: Simple Extract; SaE: Saline Extract; X₁: Mixed all dye solution; X₂: Industrial wastewater with dye solution

Furthermore, the experimental results of wastewater sample show COD higher than BOD5 values. This value indicates, textile wastewater contains high amount of non-biodegradables, 3 to 4 times than degradable organic matters. For instance, direct red 81 abd blue 86 have higher value of COD which is decreased to 750 and 190 respectively in simple extract. In the same way, the highest value of BOD5 was found at reactive 195 and blu 19 which was reduced to 180 and 205 respectively in simple extract. The reduction of COD and

BOD5 was also observed in saline extract treatment. The treated effluent was characterized and the values of various parameters (pH, Total Dissolved Solids, turbidity, BOD5 and COD) are compared with the raw effluent. characteristics of raw textile effluent and after treatment with simple and saline extracts are summarized in (Table 2 and 3). One liter of wastewater was used for the treatment from the total solution. All samples have been mixed for 30-45 min. From the table, it is also clear that less removal of Turbidity, TS, COD and BOD5

for Industrial wastes and the one mixed with dye solutions waste water due to plenty of other components of wastes in industrial wastewater.

The effects of processing parameters on coagulation

Effect of coagulant dose

Coagulant dosage is one of the most important parameters that have been considered to determine the optimum condition for the performance of coagulants in coagulation and flocculation. The coagulant dosage indicates the concentration of M. stenopetala seed extract in the water. This difference is important to note since a lot of the seed mass was separated during the filtration step when preparing the extract. Essentially, insufficient dosage or overdosing would poor performance result in the flocculation. Therefore, it is significant to determine the optimum dosage in order to minimize the dosing cost and sludge formation and also to obtain the optimum performance in treatment. The effect of coagulant doses (10-80 ml/l) on the removal of reactive and direct dyes using Moringa stenopetala coagulant and flocculation time is 30-45 min is shown in Figure 2-5. This shows that there was continuous removal of these dye colours with increasing coagulant doses up to 70 mllL as shown in (Figure 2 and 3). After 70 ml/l, the colour removal decrease that confirms the optimal concentration as 70ml/L. This may be as a result of re-suspension of solids at this concentration. Furthermore, concentrations (>25.0 mg/l) of the coagulant confer positive charges on the particle surface (a positive zeta potential), thus redispersing the particles.

It is also an assumption that an increase in the coagulant dose may cause a decrease in pH of system. The decrease in pH may be as a result of the hydrolysis of the coagulants. Low pH values of the coagulated system usually may be attributed to the neutralization of the negatively charged surfaces of wastewater colloids, leading to their destabilization by H+ ions. However, acidification of coagulated wastewater may disturb sorption or could increase the solubility of freshly formed sludge. The highest percentage colour removal of these dyes was found to be 98.4, 86, 94.45, 89.3, 90.5

and 85.8% and 97.3, 84.45, 96.6, 84.8, 87.73 and 84.6% for Reactive red 195, Blue19, Direct Red 81, Blue 86, Industrial waste water and the mixture for both simple and saline extract respectively. This confirms that Moringa seeds to have absorbent properties and effective for removal of colour.

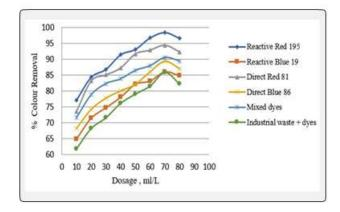


Figure 2. Percentages of colour removal in simple extract method

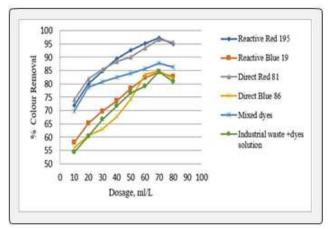


Figure 3. Percentages of color removal in saline extract

Colour removal

After the characterization of the effluent, the prepared coagulants from the Moringa stenopetala seeds were added to the effluent in the form of coagulant to determine the effectiveness of the extract over the textile effluent. The result shows that the extract removes the turbidity and colour from the textile effluent. Removal efficiency of up to 98.4%, for colour, was reached using 70 ml Moringa stenopetala coagulant extract. The use of Moringa seeds has an added advantage over the chemical treatment of water because it is biological and has been reported as edible [25]. All dyes selected for this study, was prepared in the laboratory for treatments and also mixed with industrial wastewater. A dye solution was prepared as required and its pH was measured by using pH meter. One liter of the initial solution was put into two beakers, and various doses of coagulant were added (10, 20, 30, 40, 50, 60, 70 and 80 in ml/l). The beakers were put one by one onto a standard magnetic stirrer. The solution was stirred for 10 min at high speed and then slowly mixed at 60 rpm for 30-35 min. After that, the solution was left for 45-60 min for settling. The supernatant after settling was filtered through a Whatman filter paper (pore size 20-25 µm). The reduction in colour concentration was measured at maximum absorbency visible wavelength of each dye solution was measured by using a UV-VIS spectrophotometer. The result of colour removal is shown in (Figure 2 and 3). In industrial wastewater colour removal is less because the effluent contains high content of dyestuff, surfactants and other additives that are generally made up of organic compounds with a complex structure. These wastewaters are collected from such different sections having different compounds and collected in wastewater plant for treatment.

Effect of flocculation time

The time of macro-floc formation (flocculation time) is one of the operating parameters that is given great consideration in any water treatment plant that involves coagulation-flocculation operations (Figure 4 and 5). Presents the effect of flocculation time using different dose of coagulants for removal of reactive dyes, direct dyes and mixture of industrial wastewater and dves of textile effluents. The consistence increment of removals has been revealed with increasing flocculation time up to 60 min, and then it decreased. The optimum flocculation time was found to be 60 min. The highest removal of selected dye colours was found to be 98.4, 86, 94.45, 89.3, 90.5 and 81.5% in reactive red, reactive blue, direct red, direct blue mixed dyes and mixture of dyes/and industrial wastewater respectively in simple extract at 60 minute. As well as, for saline extract the maximum colour removal was 97.3, 84.41, 96.6, 84.8 87.73 and 80.3% in reactive red, reactive blue, direct red, direct blue, mixed and mixture of dyes/and wastewater respectively.

Ebeling et al studied that the removal of Turbidity and Soluble Reactive Phosphorus (SRP, orthophosphate) was increasing as settling time increased from 5 to 45 min [26]. A series of

jar tests were conducted to fetch the effect of settling time (0, 5, 10, 15, 20, 25 and 30 min) on the removal efficiencies of BOD5, COD and TSS using low alkalinity wastewater and the results show that the small particles settle out quickly within the first 5 min, with little change in the values up to 15 min. The differences in BOD5, COD and TSS removal were not significant after 20min of settling as indicated by other studies [27, 28]. The result of settling time is given below in (Figure 4 and 5).

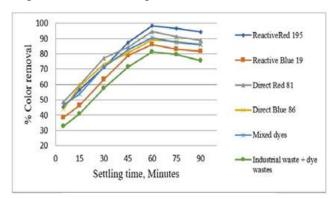


Figure 4. Percent of colour removal vs settling time for simple extract

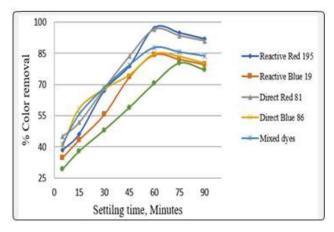


Figure 5. Percent of colour removal vs settling time for Saline extract

Effect of mixing time

Studies were made to find out the effect of variation of the mixing time on the colour removal efficiency. Various mixing time ranging from 15 to 60 min were maintained and the results were reported in (Figure 6 and 7). The experimental result shows that there was a continuous removal of colour, turbidity, TDS and TSS while increasing the mixing time from 15 to 45 min. Similar results are observed by Patel and Vashi for some other dyes [29]. When the mixing time is short (<45 min), the collisions between the coagulants and colloids are not efficient to precipitate suspended solids in

wastewater. On the other hand, if mixing time is longer (>45 min) it would lead to an increase in flocs breakage & limit the size of the floc formed. As a result, small size flocs which are not dense to settle down & finally cause the sample to be turbid again. In sum, it is also found that the longer or shorter mixing time would result in the poor performance of the coagulant seed for binding and bridging. There were similar results in experiments made by other researchers [16]. Initially at less contact time (\le 15 min.) the maximum colour removal efficiency was achieved to only 63.6 and 63.7% for mixed dyes and reactive red respectively in simple and saline extract methods respectively. But results show that when the reaction time was increased to 45 min, the efficiency was nearly 95% and it decreased when time increased was beyond 45 min [30-35].

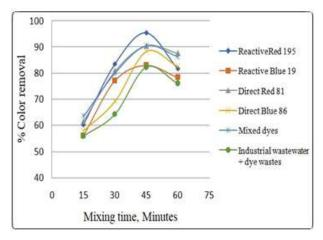


Figure 6. Percent of colour removal with mixing time in simple extract

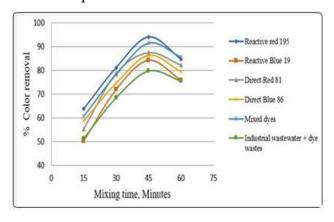


Figure 7. Percent of colour removal with mixing time in saline extract

Effect of pH

The aqueous solution of dye wastes was treated by constant concentrations of dose at 70 ml/l in dye wastewater of adsorbent for half a day with varying pH (2-12). The pH was

maintained with the help of buffer solutions. (Figure 8 and 9) show the effect of pH of the dye solution on the decolorization percent within the range of (2-12) for both simple and saline extract methods. The results showed that decolorization reached maximum between pH 8-10 for both the selected dyes waste and industrial wastewater for all dosages. The effect of pH was one of the crucial parameters to determine the optimum leveling order to minimize the dosing cost and to obtain the optimum performance in treatment. pH variation in comparison had a significant effect on the decolorization of reactive dye, direct dye and mixture of them with textile wastewaters by Moringa stenopetala seed extract.

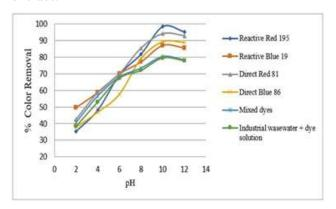


Figure 8. Effect of pH on colour removal under simple extract

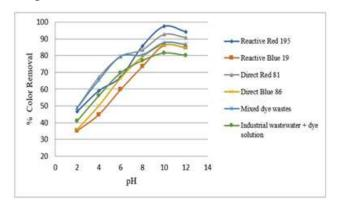


Figure 9. Effect of pH on colour removal under saline extract

From these figures, we can understand that the highest colour removal was at pH 10 for all dye wastes. As pH increases from 2-10 the colour removal from textile wastewater increases and reach the highest point at pH 10. The removal of dyes are more at higher pH, because the surface of activated coagulants are negatively charged, the decrease in adsorption capacity at the low pH values would be expected as the acidic medium would lead to an increase in hydrogen ion concentration which would then

neutralize the negatively charged coagulant surface thereby decreasing the adsorption of the positively charged ions because of reduction in the force of attraction between adsorbate and adsorbent [36-40].

Removal of turbidity

Varying doses of the seed extract were added to the effluent followed by mixing at optimum time. The mixture was then filtered through filter paper, finally measure the turbidity value by turbidity meter. The result shows that the higher turbidity removal efficiency was obtained in simple extract method in the order of 84.6 and 83.7% in Saline extract methods for reactive blue dye (Reactive Blue 19) with the dosage of 70 ml/l as shown in (Figure 10 and 11).

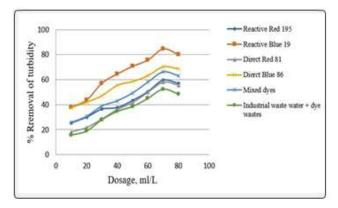


Figure 10. Percentage turbidity removal Vs dosage by simple extract

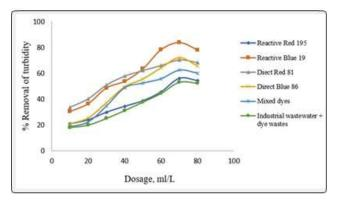


Figure 11. Percentage turbidity removals Vs dosage by saline extract method

Effect of dye types

Comparative efficiency of colour removal between reactive, direct dyes and mixture of them with industrial wastewater for both the dyes is shown as bar chart in Figure 12. The average colour removal efficiency of reactive dyes is higher than direct dyes because of the fact that the reactive dyes are a

colour that can be water dissolved due to the negative charge of the sulphonate group (SO₃-) and direct dyes are the molecular structure with planar positive charges that are more than the negative charges and is water soluble. Direct dyes also have sulphonate (SO₃-) functionality, but in this case, it is only to improve solubility, as the negative charges on dye and fibre will repel each The colour shade affects other. efficiency of reactive colour removal natural coagulant. On the other hand, for the mixed dye, the average colour removal is found between reactive and direct dyes, because all reactive and direct dyes are mixed together and to have interchanging of all charges which affect colour removal [41-43].

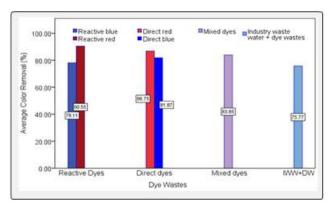


Figure 12. Effect of dye types on colour removal with moringa seed extract

Conclusions

Seeds of Moringa stenopetala materials that are effective as coagulant. Coagulant dose and coagulation pH are important factors influencing the mechanism of coagulation. Depending up on the type of dye, the coagulation process varies. The optimized parameters for the coagulation of textile wastewater using M. stenopetala were pH 10 and dosage of 70 ml/L that can result in removal of 98.4 and 94.45% of colour in simple extract and 97.3 and 96.6% in saline extract in both reactive and direct red dyes respectively. Moringa seed can also remove the maximum turbidity of textile dye wastes to the tune of 85%. It could be concluded that natural coagulant aid created a significant impact on the physical treatment of textile wastewater. The colour removal of mixture of industrial wastewater having reactive and direct dye solution was 85.8 and 84.6% in both simple and saline extract respectively

because industrial effluent contains high content of dyestuff, surfactants and other additives that are generally made up of organic compounds with a complex structure while it is collected from different sections which use different compounds.

Conflicts of interest

Authors declare no conflict of interest.

References

- [1] Dias AA, Bezerra RM, Lemos PM. Pereira AN. *In vivo* and laccase-catalysed decolourization of xenobiotic azo dyes by a basidiomycetous fungus: characterization of its ligninolytic system. World Journal of Microbiology and Biotechnology. 2003;19(9):969-75.
- [2] Ali N, EL Mohamedy R. Evaluation of Moringa oleifera seed extract coagulation in removal of some dyes in textile wastewater, International Journal of Chem Tech Research 2016;9(6):538-45.
- [3] Beltrán Heredia J, Sánchez Martín J. Azo dye removal by *Moringa oleifera* seed extract coagulation. Coloration Technology. 2008;124(5):310-17.
- [4] Metcalf, Eddy, Burton FL, Stensel HD, Tchobanoglous G. Wastewater engineering: treatment and reuse, McGraw Hill., 2003.
- [5] Caudell M, Rotolo T, Grima M. Informal lending networks in rural Ethiopia. Social Networks. 2015;40(1):34-42.
- [6] Chen C, Lu C, Chung Y, Jan J. UV light induced photodegradation of malachite green on TiO2 nanoparticles. J Hazar Mater. 2007;141(3):520-28.
- [7] Freitas T, Oliveira V, De souza M, Geraldino H, Almeida V, et al. Optimization of coagulation-flocculation process for treatment of industrial textile wastewater using okra (A. esculentus) mucilage as natural coagulant. Industrial Crops and Products. 2015;76(8):538-44.
- [8] Freitas TKFS, Almeida CA, Manholer DD, Geraldino HCL, De Souza MTF, et al. Review of utilization plant-based coagulants as alternatives to textile wastewater treatment. Detox Fashion, Textile Science and Clothing Technology. Springer Nature Singapore Pte Ltd., 2018.
- [9] De Souza MTF, Ambrosio E, De Almeida CA, De Souza Freitas TKF, Santos IB. The

- use of a natural coagulant (Opuntia ficusindica) in the removal for organic materials of textile effluents. Environ monit assess. 2014; 186(8): 5261-5271.
- [10] De Souza MTF, De Almeida CA, Ambrosio E, Santos IB, De Souza Freitas TKF, et al. Extraction and use of Cereus peruvianus cactus mucilage in the treatment of textile effluents. Journal of the Taiwan Institute of Chemical Engineers. 2016; 67(10):174-83.
- [11] Robinson T, Mcmullan G, Marchant R, Nnigam P. Remediation of dyes in textile effluent: a critical review on current treatment technologies with a proposed alternative. Bioresource Technology. 2001; 77(3):247-55.
- [12] Choy SY, Prasad KMN, Wu TY, Raghunandan ME, Ramanan RN. Utilization of plant-based natural coagulants as future alternatives towards sustainable water clarification. J Environ Sci. 2014;26(11): 2178-89.
- [13] Bratby J. Coagulation and flocculation in water and wastewater, 2016.
- [14] Choy S, Prasad K, Wu T, Ramanan R. A review on common vegetables and legumes as promising plant-based natural coagulants in water clarification. Int J Environ Sci Technol. 2015;12(1):367-90.
- [15] Anwar F, Bhanger M. Analytical characterization of *Moringa oleifera* seed oil grown in temperate regions of Pakistan. J Agric Food Chem. 2003;51(22):6558-63.
- [16] Thakur SS, Choubey S. Assessment of coagulation efficiency of *Moringa oleifera* and *Okra* for treatment of turbid water. Archives of Applied Science Research. 2014;6(2):24-30.
- [17] Muralimohan N, Palanisamy T. Treatment of Textile Effluent by Natural Coagulants in Erode District. Asian Journal of Chemistry. 2014;26(3):911-4.
- [18] Hassan MA, Li TP, Noor ZZ. Coagulation and flocculation treatment of wastewater in textile industry using chitosan. Journal of Chemical and Natural Resources Engineering. 2009;4(1):43-53.
- [19] Vijayaraghavan G, Sivakumar T, Kumar AV. Application of plant- based coagulants for waste water treatment. International Journal of Advanced Engineering Research and Studies. 2011;1(1):88-92.

- [20] Pallavi N, Mahesh S. Feasibility study of *Moringa oleifera* as a natural coagulant for the treatment of dairy wastewater. International Journal of Engineering Research. 2013;2(3):200-2.
- [21] Ndabigengesere A, Narasia KS. Use of Moringa oleifera seeds as a primary coagulant in wastewater treatment. Environmental Technology. 1998;19(8): 789-800.
- [22] Araújo CS, Alves VN, Rezende HC, Almeida IL, De Assunção RM, et al. Characterization and use of *Moringa oleifera* seeds as biosorbent for removing metal ions from aqueous effluents. Water Sci Technol. 2010;62(9):2198-203.
- [23] Patel H, Vashi R. Removal of Congo Red dye from its aqueous solution using natural coagulants. Journal of Saudi Chemical Society. 2012;16(2):131-6.
- [24] Tripathi S, Rathore VK, Gokhale J, Agrawal P. Some study on Moringa oleifera (drumstick) seed as natural coagulants for treatment of distillery waste water. International Journal of Applied Engineering and Technology. 2012;2(2): 24-30.
- [25] Amagloh FK, Benang A. Effectiveness of Moringa oleifera seed as coagulant for water purification. African Journal of Agricultural Research. 2009;4(1):119-23.
- [26] Ebeling JM, Sibrell PL, Ogden SR, Summerfelt ST. Evaluation of chemical coagulation-flocculation aids for solids removal of suspended and phosphorus from intensive recirculating aquaculture effluent discharge. Aquacultural Engineering. 2003;29(1-2): 23-42.
- [27] Banu R, Do K, Yeom I. Phosphorus removal in low alkalinity secondary effluent using alum. International Journal of Environmental Science and Technology. 2008;5(1):93-8.
- [28] Patel H, Vashi R. Comparison of naturally prepared coagulants for removal of COD and color from textile wastewater. Global NEST Journal. 2013;15(4):522-8.
- [29] Abiyu A, Yan D, Girma A, Song X, Wang H. Wastewater treatment Potential of Moringa Stenopetala over Moringa Olifera as a natural coagulant, antimicrobial agent and heavy metal removals. Cogent Environmental Science. 2018;4(1):1-13.

- [30] American Public Health Association (APHA), American Water Works Association (AWWA), Water Environment Federation. Standard methods for examination of water and wastewater, 19th Edn. 1995.
- [31] Aziz HA, Alias S, Assari F, Adlan MN. The use of alum, ferric chloride and ferrous sulphate as coagulants in removing suspended solids, colour and COD from semi aerobic landfill leachate at controlled pH. Waste Manag Res. 2007;25(6):556-5.
- [32] Birima A, Hammad H, Desa M, Muda Z. Extraction of natural coagulant from peanut seeds for treatment of turbid water. IOP Conference Series: Earth and Environmental Science. IOP Publishing. (2013; 16(1): 012065.
- [33] Hemapriya G, Abinaya R, Kumar D. Textile effluent treatment using Moringa oleifera. International Journal of Innovative Research and Development. 2015;4(4):385-90.
- [34] Jeon JR, Kim EJ, Kim YM, Murugesan K, Kim JH, et al. Use of grape seed and its natural polyphenol extracts as a natural organic coagulant for removal of cationic dyes. Chemosphere. 2009;77(8):1090-8.
- [35] Karadagi BS, Hiremath G. Removal of cod and colour from textile wastewater using sawdust as an adsorbent. International Journal of Innovative Research in Science, Engineering and Technology. 2015;5(6): 9593-7.
- [36] Mataka LM, Sajidu SMI, Masamba WRL, Mwatseteza JF. Cadmium sorption by Moringa stemopetala and Moringa oleifera seed powders: Batch, time, temperature, pH and adsorption isotherm studies. International Journal of Water Resources and Environmental Engineering. 2010;2(3):50-9.
- [37] Mishra A, Srinivasan R, Dubey R. Flocculation of textile wastewater by Plantago psyllium mucilage. Macromolecular Materials and Engineering. 2002;287(9):592-96.
- [38] Nigam P, Armour G, Banat I, Singh D, Marchant R. Physical removal of textile dyes from effluents and solid-state fermentation of dye-adsorbed agricultural residues. Bioresource Technology. 2000;72(3):219-26.

- [39] Renault F, Sancey B, Charles J, Morin crini N, Badot PM. Chitosan flocculation of cardboard-mill secondary biological wastewater. Chemical Engineering Journal. 2009;155(3):775-83.
- [40] Shamsnejati S, Chaibakhsh N, Pendashteh AR, Hayeripour S. Mucilaginous seed of Ocimum basilicum as a natural coagulant for textile wastewater treatment. Industrial Crops and Products. 2015;69(1):40-7.
- [41] Shah AK, Ali ZM, Laghari AJ, Shah SFA. Utilization of Fly Ash as Low-Cost Adsorbent for the Treatment of Industrial Dyes Effluents-A Comparative Study.

- Research and Reviews. Journal of Engineering and Technology. 2013;2(10):1-10.
- [42] Shah SFA, Aftab A, Soomro N, Nawaz MS, Vafai K. Waste Water Treatment-Bed of Coal Fly Ash for Dyes and Pigments Industry. Pakistan Journal of Analytical and Environmental Chemistry. 2015;16(2):9-15.
- [43] Standard Methods for Examination of Water and Wastewater (19th edn.)
 American Public Health Association (APHA), Washington DC 1995.
